That highly appreciated of vintage 0

Design by Lithoss

Cockpit offers the ultimate design solution for all your renovation projects. This 6-ampere two-way switch can be connected directly to your conventional installation. Cockpit is available in the well-known stylish Lithoss finishes, including the collection's bestseller Bronze Antique and public's favourite Gunpowder Black. Finishes that generate a striking effect in both traditional and ultramodern interiors.

The unique character of this cockpit switch is not only expressed in the handmade finishing but also in the matching toggles. The cone shape creates a classic and timeless look whereas the knurl shape gives your switch that highly appreciated touch of vintage.

Available shapes





Techlogy



2 Way

Switch



Push

Button

24V-250V





Shutter Switch 250V -10A









Shutter Switch + Feedback light 250V-10A

Setups & Combinations



Ever thought about combining? Both Void and Dimmer work great with Cockpit.

FOR COMBINATIONS & PERSONALISATION ON DEMAND



Check page 272

Cockpit

Setups & combinations



STANDARD COLLECTION

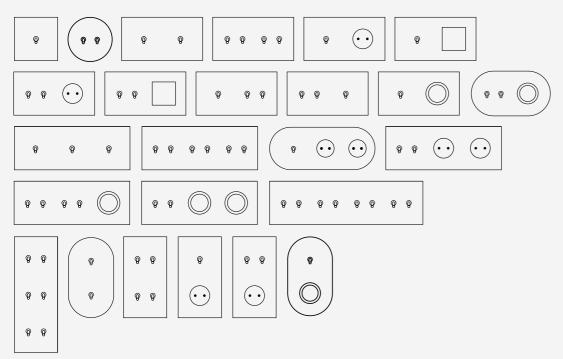
European Standard

Our products are originally designed for the standard European market using wallboxes with a heart to heart distance of 71mm. In a response to popular demand, Lithoss expanded its product range to the Italian and British market by introducing the Opera and Britannica frames.





OVERVIEW





BRITISH STANDARD

Fits only on a British Standard double and Italian 504E electrical wall box. Our European standard collection is compatible with the single British standard wall boxes. Horizontal & vertical solutions.






OPERA

Designed for Italian Standard 503E and US single wall boxes. Horizontal & vertical solutions.








Matt White



1C + Textured Black Cone




Opera 2C + Textured Black Cone







Britannica 22C




Textured Black






Circum 2C + Brass Knurl





1C + Brushed Brass Frame + Brass Knurl







Bronze Antique



Britannica 22C + Brass Knurl

Did you know that the brushing can be adjusted according to the installation position





Stainless Steel



2C + Textured Black Frame & Cone



Britannica 2C + Nickel Knurl

oit /s

Brushed Brass




Opera 2C









1C + Textured Black Frame & Cone







1C + Nickel Cone




1C + Nickel Knurl




Copper



1C + Textured Black Frame & Cone





Gunpowder Black



1C + Matt Black Cone




Tin Antique

















Anodic Brown





Anodic brown & bronze have an anodised finish and offer all the benefits of a powder coating.





Circum 1C



Anodic Bronze







Cockpit

Textures & colours











Copper + Textured Black



42 Brass Antique Tin Antique



Anodic Brown 45



Bronze Antique



39 Antique + Brass Knurl



44 Brown Circum





for combinations & personalisation on demand.









Matt White + Textured Black



Stainless Steel + Nickel Knurl



30 Stainless Steel + Textured Black





COLOUR COMBINATIONS





14 Textured Black



Textured Black



Textured Black + Brass Knurl Circum



09 Nickel







37 Brushed Brass







+ Nickel Knurl

Cockpit

Туре		Standard Collection	Circum			Opera	
250V 2-way		Collxx		CC11xx		OC11xx	
250V shutter		Co21xx		CC21xx		OC21xx	
24V-250V push button	1C	Co31xx	1C	CC31xx	1C	OC31xx	
250V Cross		CoP1P1xx	. •	CCP1P1x	_ ,	OCP1P1xx	
250V 2-way + neon		Co41xx		CC41xx		OC41xx	
250V shutter + neon		Co51xx		CC51xx		OC51xx	
250V push button + neon		Co61xx		CC61xx		OC61xx	
250V 2-way		Co12xx		CC12xx		OC12xx	
250V shutter		Co22xx	-	CC22xx		OC22XX	
24V-250V push button	2C	Co32xx	2C	CC32xx	2C	OC32xx	
250V 2-way + neon	9 0	Co42xx	•••	CC42xx	• •	OC42xx	
250V shutter + neon		Co52xx		CC52xx		OC52xx	
250V push button + neon		Co62xx		CC62xx		OC62xx	

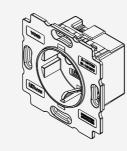
Setups & combinations



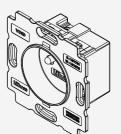
GET IN TOUCH FOR COMBINATIONS AND PERSONALISATION ON DEMAND

Standard Type Britannica Collection 250V 2-way Colllax CC1111xx BC1111xx 250V shutter Co2121xx CC2121XX BC2121XX 24V-250V push button Co3131xx CC3131xx ВС3131хх 250V Cross CoP1P1xx CCP1P1xx OCP1P1xx CC4141xx BC4141xx 250V 2-way + neon Co4141xx CC5151xx 250V shutter + neon Co5151xx BC5151xx 250V push button + neon Co6161xx CC6161xx BC6161xx C01211xx CC1211xx BC1211xx 250V 2-way 250V shutter Co2221xx CC2221xx BC2221xx 24V-250V push button Co3231xx CC3231xx BC3231xx . . . (* * * 000 250V 2-way + neor Co4241xx CC4241xx BC4241xx 250V shutter + neon Co5251xx CC5251xx BC5251xx 250V push button + neon Co6261xx CC6261xx BC6261xx

Туре			EU rpe F)	FR/BE (type E)		
		White	Black	White	Black	
250V 2-way		Со120НоНхх	Co120lOlxx	Co12OJOJxx	Co120LoLxx	
250V shutter	•	Со220НоНхх	Co220lOlxx	Co22OJOJxx	Co220LoLxx	
24V-250V push button	2C2V	Созгононхх	Co320lOlxx	Co320JoJxx	Co320LoLxx	
250V 2-way + neon	•• • • •	Со420НоНхх	Co420lolxx	Co420J0Jxx	Co420LoLxx	
250V shutter + neon		Со520НоНхх	Co520lOlxx	Co520J0Jxx	Co520LoLxx	
250V push button + neon	•	Со620НоНхх	Co620IOIxx	Co620J0Jxx	Co620L0Lxx	



TYPE F Conformity to Standards for GERMANY according to DIN VDE 0620-1 Standard.



TYPE E Conformity to Standards for FRANCE according to NF C 61-314 Standard. for BELGIUM according to NBN C 61-112-1 Standard.

Dimensions & wall boxes: see technical guide:



page 240 & 262



page 82-83

xx Add the colours code at the end for any colours you desire: Add V behind the article code for vertical installation of plate.